66" BAYLIS COPPER DOUBLE SLIPPER TUB

Cat. No. COTDSN66S





L: 66" W: 32-1/8" H: 30-5/8"

Water depth: 15-3/4" to top of tub

The following is recommended for COTDSN tubs without faucet holes:

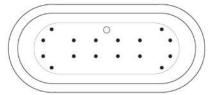
•Faucet: Part# 4602, 4604, or 7082 •Free standing bath supplies: Part# 4502 •Leg tub drain: Part# 5599LT or 5599TS



Overflow can be drilled. With overflow drilled this tub requires drain 5599E. Tubs that have been drilled with overflow are "special order" and are not returnable.

Gallon Capacity: 60
Shipping Weight: 225 lbs.
Empty Weight: 170 lbs.
Filled Weight: 671 lbs.





(Air jet configuration if system is added, more info on page 2.)

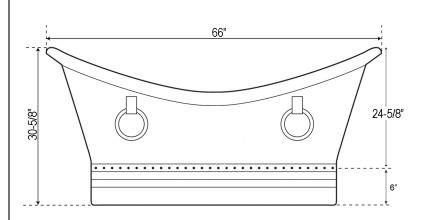
Dimensions and specifications subject to change without notice.

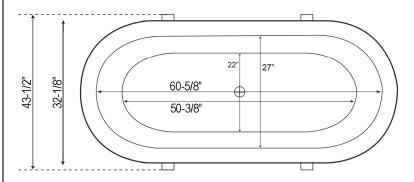
Features:

- ► Made of 16 gauge copper (Copper is a living finish and will patina over time)
- ► Hammered antique copper inside and out
- ► No faucet holes
- ► No overflow
- ► Extra wide
- ▶ Rim is 2-5/8"
- ► Decorative hammered copper rings
- ► Hand polished
- ► Includes base
- ▶ New: Air jet system now available, more info on page 2

Tub Finishes:

AC Hammered Antique Copper





Cat. No. AIR KIT 1, AIR KIT 2





- A AIR JET Bottom air jets for maximum bubble action.
- B BLOWER The heart of the massage system.
- C MANIFOLD Double back flow security prevention device.
- D FLEXIBLE PVC HOSING IAPMO certified.
- E MAIN AIR INTAKE HOSE High temperature and pressure resistant.

Air Kit is installed in tub before shipment

Features:

- ► 750 Watt blower motor operates system
- ► 300 Watt air heater warms air
- ► System powered by 120V
- ▶ 16 brass air jets placed in bottom of tub
- ► Each air jet has 24 holes
- ► Air jet caps available in white (AIR KIT 1) or black (AIR KIT 2)
- ► Includes 1¼" x 3' main air hose plus 11/4" x 9' extension hose
- ► Automatic system purge after each use
- ► Automatic safety timer turns off system after 20 minutes

Rectangular bathtub

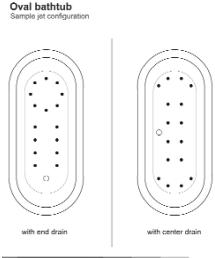
- ► Includes water tight remote control
- ► Compatible with most acrylic, copper and resin tubs with no feet
- ▶ Not available with cast iron tubs or tubs with feet

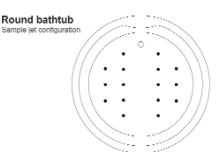
INSIDE TUB VIEW - WILL VARY BY TUB DESIGN

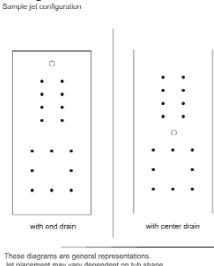




Remote







Jet placement may vary dependent on tub shape

